

# Merten M-Elegance



Merten M-Elegance provides a special accent with high-quality materials, elegant colours and a harmonious form.

# Genuine materials for more elegance

A product's material, as well as its form and colour, make it unique and very special. Due to their high value and palpably genuine materials, Merten M-Elegance frames from Schneider Electric are highly appealing.

Whether glass, wood or metal, Merten M-Elegance frames have something for every taste. Merten M-Elegance also makes a good impression through its balanced frame:insert ratio.

Outstanding design that opens up the unparalleled product range of Merten System M, which provides more than 175 functions.



Dimensions: 90 x 90 mm



Switch Merten M-Elegance metal, rhodium grey

#### Three high-quality surfaces





Merten M-Elegance Real glass, onyx black



Merten M-Elegance metal, platinum silver



Merten M-Elegance solid wood, cherry



#### Merten M-Elegance Real glass

A high-quality, distinctive material – glass comes into its own in the Merten M-Elegance frame version. The outer edges are cut like precious stone to emphasize the glass' elegant look and feel. A premium-class switch in eight attractive colours which can be combined with a variety of inserts such as a rocker in Thermoplastic aluminium.



Real glass – elegant look and feel



Switch Merten M-Elegance Real glass, diamond silver/polar white





#### Merten M-Elegance Metal



Its surface, restrained colours and high-quality, genuine material distinguish Merten M-Elegance metal. Whether in restrained platinum silver, robust rhodium grey, high gloss finished chrome or exclusive titanium. Especially when combined with different insert surfaces such as Thermoplastic brilliant or Thermoplastic classymatt, Merten M-Elegance provides a distinctive accent.



Switch Merten M-Elegance metal, rhodium grey/polar white



Titanium/polar white



Platinum silver/anthracite



Chrome/polar white



#### Merten M-Elegance Solid wood



Extra warm and cosy – Merten M-Elegance solid wood frames from Schneider Electric create atmosphere. With a distinctive wood grain and a natural look and feel, perfect for people who desire a rich, harmonious living atmosphere. Merten M-Elegance is available in beech, wenge, cherry and walnut.



Switch Merten M-Elegance solid wood, beech/polar white



Cherry/polar white



Walnut/polar white



Wenge/aluminium

### **Limitless options**



The right function for every requirement

Our switch ranges offer the best solutions for all kinds of application. Inserts for more than 175 functions are available in Merten System M. A selection of the great variety is given here by the example of Merten M-Elegance Real glass.







Switch, 2-gang



Roller shutter switch



Antenna socket-outlet



Switch with labelling field



Switch with indicator light, 2-gang



Switch with indicator light, marked light



Rotary dimmer



175 functions in System M



KNX push-button, 2-gang



Blind control



push-button



Socket-outlet



Blind time switch



Socket-outlet with hinged lid



Socket-outlet with floorlight



RJ 45 outlet with labelling field



Key switch for roller shutter



Room temperature control



Movement detector



LED light signal




KNX Movement detector

#### Merten System M



A system with many combination possibilities. That is what makes Merten System M one of the most flexible switch ranges around. Design and surface options can be exchanged and combined with each other without having to replace the insert.

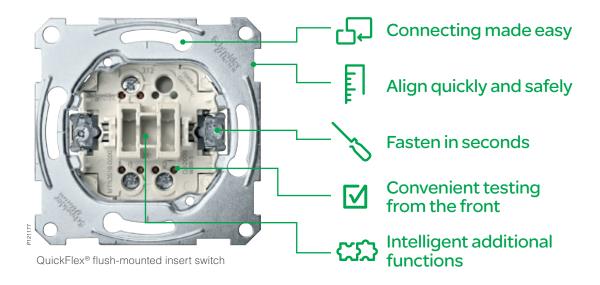


#### QuickFlex® - It's easy to get more done

Schneider Electric's new QuickFlex® base system is the perfect stepping stone to success. The five factors of success of the QuickFlex® inserts for switches and socket-outlets show you how you can complete installations up to 25% faster and simply accomplish more every day.



Fast installation with QuickFlex® – Up to 25% faster





The bases are pre-equipped for modules



QuickFlex® LED lighting module for double switch flush-mounted insert



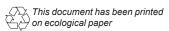
QuickFlex® LED lighting module for switch/push-button flush-mounted insert

# ISC1606\_EN @ Schneider Electric - All rights reserved

# \* Make the most of your energy

#### Schneider Electric Industries SAS

35 rue Joseph Monier 92500 Rueil-Malmaison France www.schneider-electric.com As standards, specifications and designs change from time to time, please ask for confirmation of the information given in this publication.



Publishing: Schneider Electric Industries SAS
Design: Breitbanddesign AG
Illustrations: Breitbanddesign AG
Photos: Constantin Meyer Photographie, Divis
Photo location: Office Kassel & Residential Cologne, Germany
Printing: